Digital Dashboard

Leveraging Dashboards for **Project Performance**

In today's fast-paced business environment, effective project management is crucial for success.

by Kimberly Wiethoff



O Labor

High dust your redveore and pane instoms





Dashboards: A Centralized Platform for Project Metrics

Real-time Visibility

Track progress and performance at any given moment.

Data-driven Insights

Analyze trends, identify patterns, and make informed decisions.

Boosting Communication and Collaboration



Common Point of Reference

Foster transparency and improve communication.



Quick Access to Information

Reduce reliance on lengthy reports or email updates.





Uncovering Trends and **Optimizing Processes**

\sim

Trend Identification

Uncover areas of improvement and optimize processes.

growth.

Pattern Recognition

Identify correlations and capitalize on opportunities for



Tailoring Dashboards to Your Needs

Customization Options

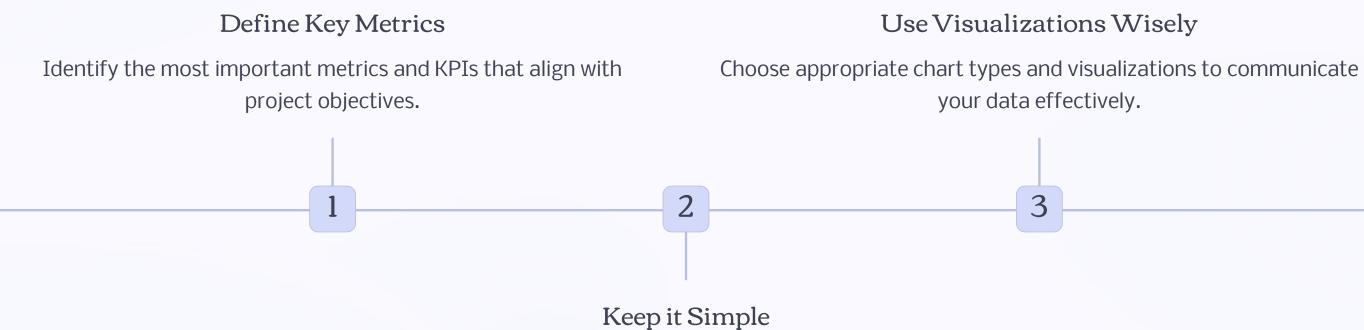
Tailor the dashboard layout and content to specific needs. Projects

Track financial metrics, team productivity, or customer satisfaction.

Flexibility for Different



Designing Effective Dashboards



Avoid cluttering the dashboard with unnecessary information.



Contextualizing Data for Informed Decisions

Provide Context

1

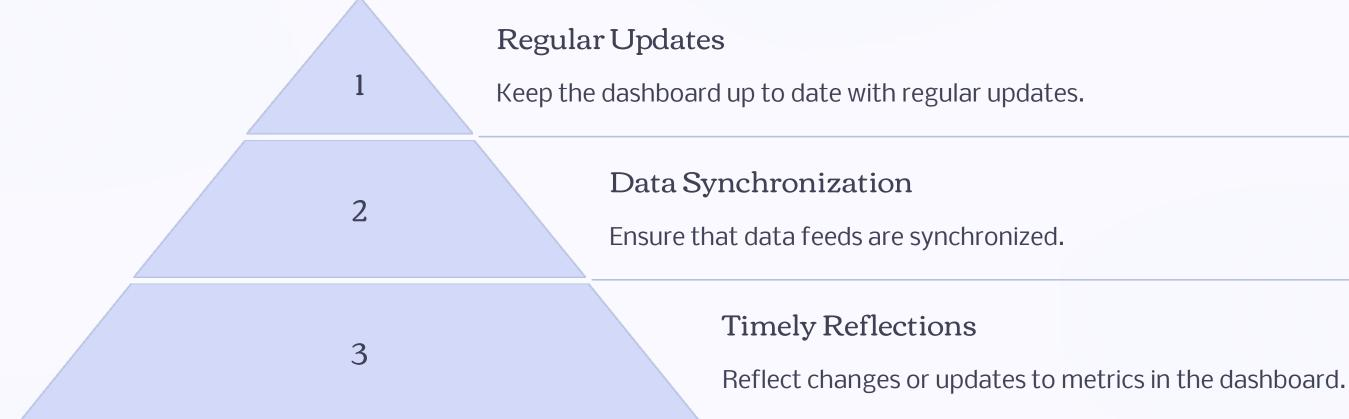
2

Contextualize the data by providing relevant background information, trends, and benchmarks.

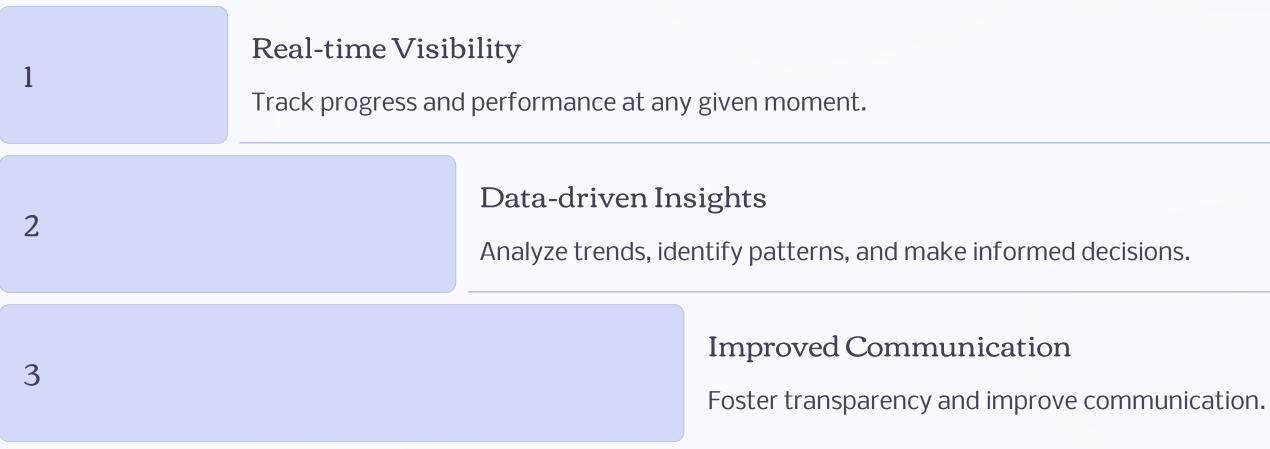
Enable Informed Decision-making

Help stakeholders understand the significance of the metrics displayed.

Maintaining Dashboard Accuracy and Relevance



Maximizing the Power of Dashboards



Key Takeaways

Leveraging dashboards effectively enables project managers to make informed decisions, improve communication, and drive project success. By following best practices for dashboard design and implementation, teams can harness the full potential of dashboards to optimize project performance and achieve their objectives.

